Microcode Overview



Microcode Components

Supervisor

"Operating System" for the adapter microcode.

Ring Task

Handles 802.5 MAC Protocol.

System Interface Task

Handles all commands from the device driver.

On-Card Diagnostics

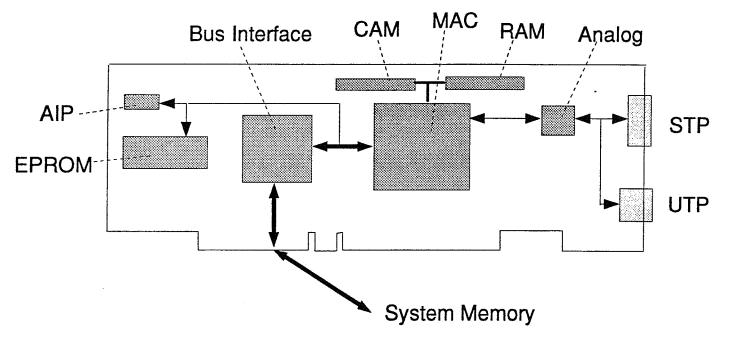
Check card operation at initialization time.

Adapter Data Flows

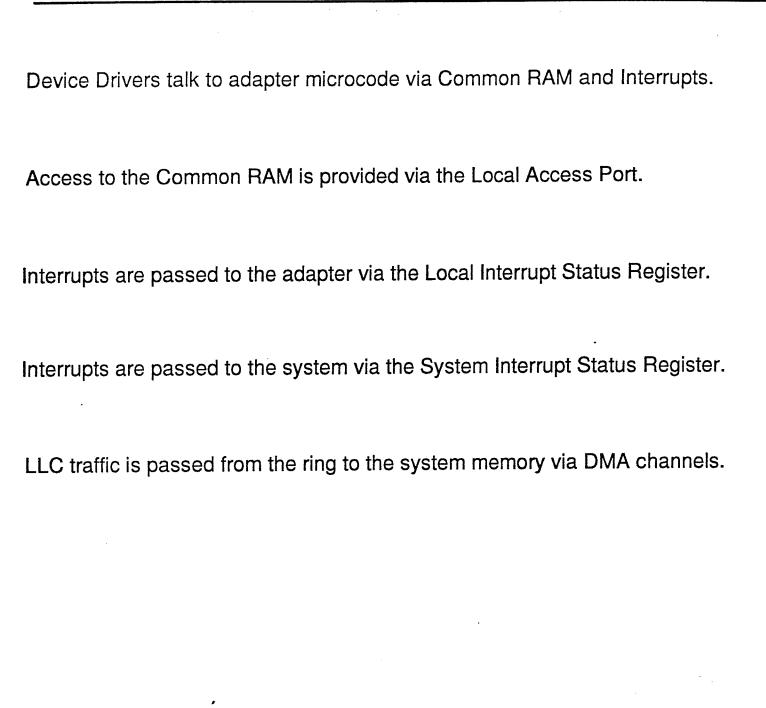


Frames are moved from system memory to the ring in one copy.

Microcode only intervenes on MAC frames and adapter commands.

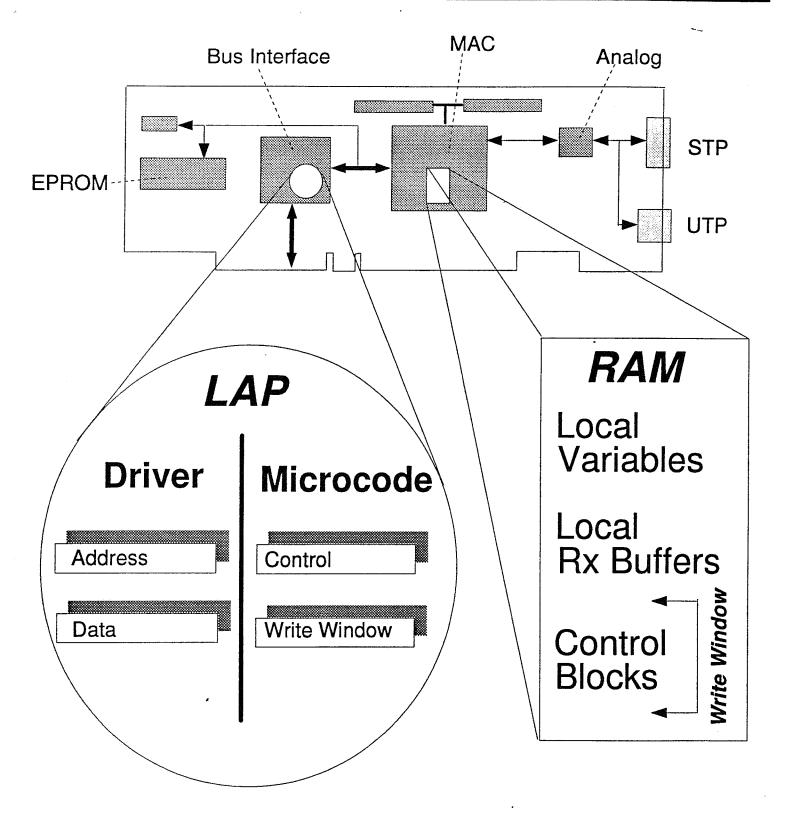


System/Adapter Communication



Local Access Port [7]



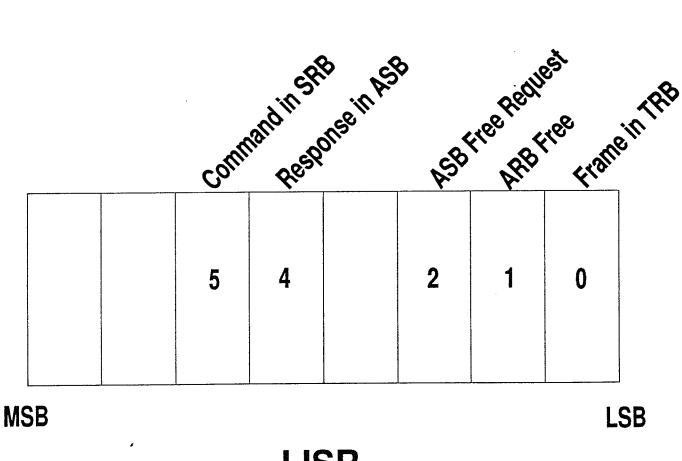


Local Interrupt Status Register



Used by Device Driver to interrupt adapter microcode.

Each bit in the LISR is assigned a particular meaning.



LISR

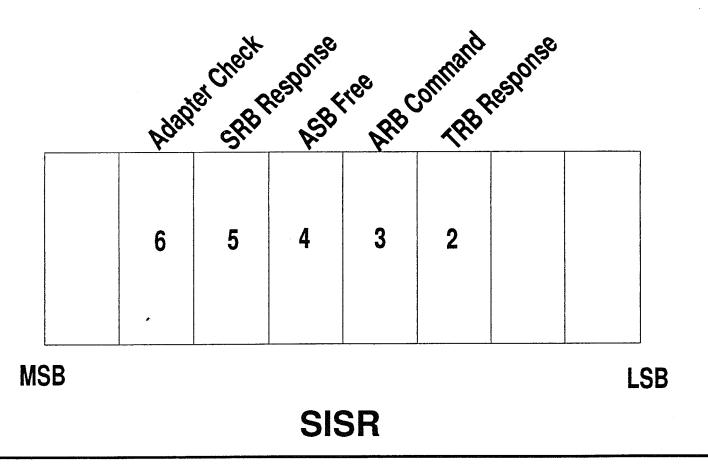
System Interrupt Status Register

Used by microcode to interrupt the system.

Each bit in the SISR is assigned a particular meaning.

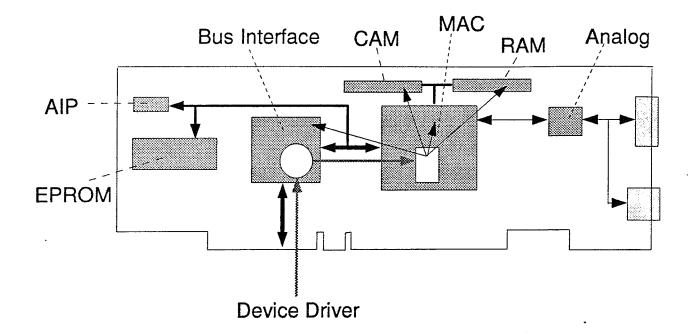
Each bit may be masked via the SISR Mask.

High byte of SISR is used by hardware to indicate Busmaster, Timer, LAP Data Parity, LAP Access and Microchannel Parity Interrupts.



System Request Block





Device Driver places SRB in Common RAM via LAP Interface.

Device Driver sets LISR bit 5.

Microcode handles the request.

SRB Response is updated by microcode.

Microcode sets SISR bit 5.

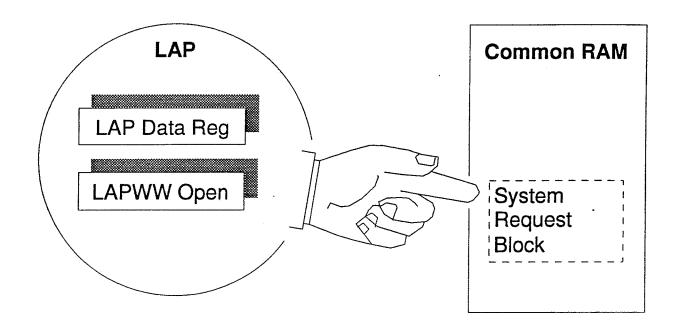
Device Driver checks SRB Response.

Where is the SRB?



Before adapter is Open:

LAP Write Window Open points to the SRB in Common RAM.



After adapter is Open:

Open SRB Response returns a pointer to the new location of the SRB.

LAPWWO does not point to the SRB after the adapter is Open.

Common RAM Layout 徐



Common RAM while adapter is Open:

Begining of Adapter RAM

Microcode Local Variables Adapter Request Block (ARB) 12 bytes **Adapter Receive Buffers LAPWWO** Transmit Request Block (TRB) 90 to 160 bytes System Request Block (SRB) 20 bytes Adapter Status Block (ASB) 8 bytes **LAPWWC**

End of Adapter RAM

LAP Access Violation &



Occurs when the device driver attemps to access a location which has been protected by the microcode.

Protection is acomplished via the LAP Control register and LAP Write Window registers.

LAP Write Window registers are for RAM Addresses only.

LAP Control register allows/disallows reads and writes to:

Protocol Handler Registers

ROM

RAM (can always be read)

Examples:

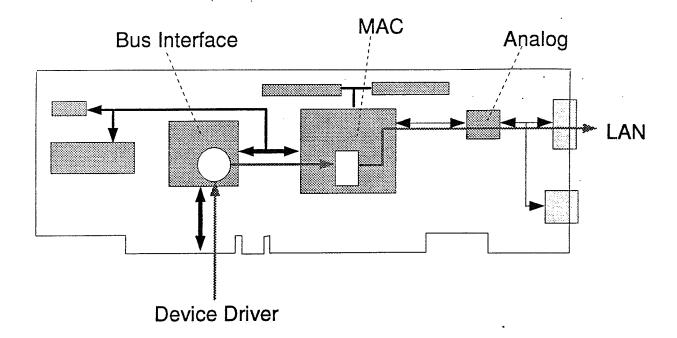
Device Driver attempts to read a PH Register.

Device Driver attempts to write to ROM.

Device Driver attempts to write a RAM location outside the Write Window.

Transmit Request Block





Device Driver places TRB in Common RAM via LAP Interface.

Device Driver sets LISR bit 0.

Microcode checks the frame.

Microcode queues frame.

Frame is transmitted.

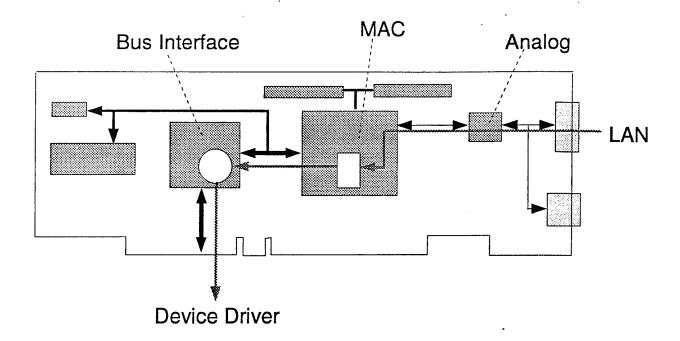
TRB Response is updated by microcode.

Microcode sets SISR bit 2.

Device Driver checks TRB Response.

Receive MAC Frame (ARB)





Microcode receives a MAC frame.

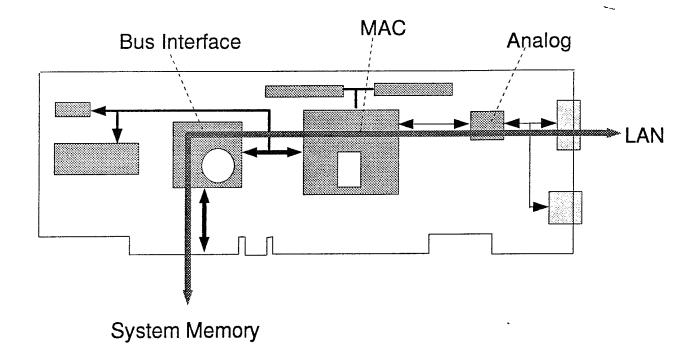
Microcode determines that the system needs to see this MAC frame.

Microcode builds an ARB.

Device Driver reads the MAC frame via the LAP Interface.

LLC Frame Data Path [





LLC Frames are Transmitted and Received via DMA Channel.

MAC Frames placed on LLC Busmaster Queue will be rejected.



Places adapter into a known state.

Must be done before any other operation.

Causes On-Card Diagnostics to be performed.

Checks EPROM and AIP checksums.

Tests On-Card RAM used by MAC.

Checks MAC Protocol Handler for correct operation.

Checks adapter's microprocessor for correct operation.

Tests Address Match RAM and CAM.

Checks Busmaster operation of system bus.

Initialization Response provides pointers to adapter's Universal Address,
Microcode Level, Node Address, Functional Address, Parms Table
MAC Transmit Buffer and Ring Utilization Counter.

Initialization Procedure



Device Driver Resets the adapter.

Device Driver builds a 512 byte Receive Buffer in System Memory.

Device Driver writes address of Receive Buffer to RxBDA.

Device Driver sets SISRMask bit 15.

Microcode executes On-Card Diagnostics.

Microcode builds Initialization Response.

Microcode sets SISR bit 5.

Device Driver reads LAP Write Window Open to find location of Response.

Device Driver inspects Bring Up Code.

If Bring Up Code is not zero, then adapter is defective.

Adapter will not respond to other commands.

Device Driver may issue other commands to the adapter.

LAPWWO will remain at the same location until an Open SRB is issued.

Parameters Table



Parameters Table contains these fields of interest:

<u>Offset</u>	<u>Description</u>
4	Node Address of Upstream Neighbor
34	Last Received Beacon Type
38	Ring Status
44	Local Ring Number
48	Last Beacon Transmit Type
54	NAUN of Beaconing Station

Ring Utilization

Pointer to Utilization is returned in Initialization Response.

Utilization is updated every 40 seconds by microcode.

Utilization is a number between 0 and 1000 (decimal).

Utilization / 1000 = Average Ring Utilization % over last 40 seconds.

Open Adapter SRB: Part 1



Inserts the adpater into the network and enables transmit and receive.

Parameters for the Open Adapter SRB:

Node Address

Group Address

Functional Address

Number of Local Addresses

TRB Buffer Length

Product ID

Receive Options (See Part 2)

Open Options (See Part 2)

Multiple Locally Administered Addresses

The adapter may have up to 32 MAC Addresses open at one time.

Duplicate Address Test is performed for each address.

Addresses are sequentially numbered starting with "Node Address".

All 32 Addresses must have identical values for the upper 36 bits.

Open Adapter SRB: Part 1



Values Returned from the Open Adapter SRB:

Return Code

Open Error Code (valid if Return Code is X'07' only)

Address for all future SRBs

Address of Transmit Request Block (TRB)

Address of Adapter Status Block (ASB)

Address of Adapter Request Block (ARB)

Common Open Error Codes:

Lobe Media Test Failed Lobe Cable is bad or not present

Ring Beaconing Ring is Beaconing

Request Parameters Failed Request Init was copied, but never responed to

No Monitor for RPL Cannot RPL if no other stations are on the ring

Removed Received Remove Station MAC frame was received

Open Adapter SRB: Part 2 5



Open Options:

Adapter will be opened, but not inserted into the ring. Wrap Adapter is on a ring with exactly one station.

Disable Hard Error Ring Status

Hard Error Ring Status will not be passed to the system via an ARB.

Disable Soft Error Ring Status

When this station transmits a Soft Error, no ARB will be passed.

Pass Adapter Class MAC Frames

Unsuported Adapter Class MAC frames will be passed to the system.

Pass Attention MAC Frames

Express MAC frames will be passed, except when Express MAC Mode.

Contender

This adapter will always participate Monitor Contention.

Pass Beacon MAC Frames Beacon frames will be passed to the system everytime the Source Address or Beacon Type changes.

Open for RPL

Open will fail if no other stations are on the ring.

Inhibit Early Token Release

Tokens will not be released until the Source Address is stripped.

Open Adapter SRB: Part 2 7



Receive Options:

Disable Transmit LLC Copy (16 Mpbs only)

Non-RI LLC frames transmitted by this station will not be copied.

Disable Transmit RI Copy

LLC frames with RI, transmitted by this station will not be copied.

Disable Destination Address Match LLC Copy

LLC frames with this station's Destination Address will not be copied.

Enable Destination MAC Copy (via LLC Channel)

MAC frames with this station's Destination Address will be copied via the LLC Channel.

Enable Broadcast MAC Copy (via LLC Channel)

MAC frames with a Destination Address of x'C000FFFFFFFF' will be copied via the LLC Channel.



Close Adapter SRB



Deinserts the adpater from the network.

Moves the SRB to the location pointed to by the LAPWWO.

Reset all adapter addresses (Node, Group and Functional).

Reset all Receive and Open options.

Does not reset the Bridge Channel configuration.



Set Functional Address SRB



Sets the adapter's Functional Address after open.

Parameters:

Functional Address (lower 4 bytes only)

Restrictions:

Active Monitor Functional Address may not be set via this SRB.

Bridge Functional Address is not affected by this SRB.

Ring Paramter Server Functional Address may only be set if the adapter is configured for bridge operation.

LANStreamer Microcode

Set Group Address SRB



Enable adapter to copy frames destined to a group address. Set multiple group addresses. (Up to (6 x 4096) + 256)

Parameters:

Group Address All 6 bytes must be provided

Group Type Selects Indexed or General

Number of Addresses to Set

For Indexed Type only

Restrictions:

May be issued anytime while adapter is Open.

Group Addresses must have the Group/Individual bit set.

Group Addresses with the Local/Universal bit set must have the not-F bit set.

Several restrictions apply to Indexed type group addresses.

A Location Identifier will be returned for this SRB.

General Group Addresses

Up to 256 unique, unassociated group addresses may be set in the General Address Registers.

Addresses are not hashed.

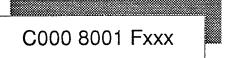
Restrictions for General Group Addresses:

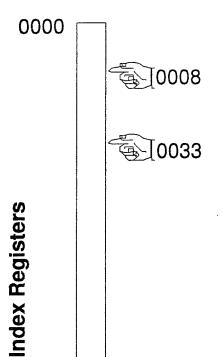
Functional Addresses may not be set.

Group/Individual bit must be set.

Multiple sequential addresses may not be set via the Number of Addresses field. (Sequential addresses should be placed in Indexed registers for optimization.)

Base Register

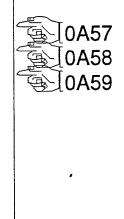




There are six Base/Index Register pairs.

The Set Group Address SRB will return a Location Identifier.

When setting multiple indexed addresses in a single SRB, all addresses must have the upper 36 bits identical.



OFFF

Reset Group Address SRB®

"Turns Off" one or more Group Addresses.

Parameters:

Group Address All 6 bytes must be provided

Group Type

Selects Indexed or General

Number of Addresses to Set

For Indexed Type only

Reset All

Resets all Group Addresses of "Group Type"

Restrictions:

May be issued anytime after adapter is Open.

Configure Bridge Channel SRB

Causes the Bridge Channel to be enabled when the adapter is Opened.

Allows the Ring Parameter Server functional address to be set.

Forces the Bridge functional address to be set.

Parameters:

Access Priority for Bridge Channel

Restrictions:

Must be issued while adapter is closed.

To disable the bridge channel:

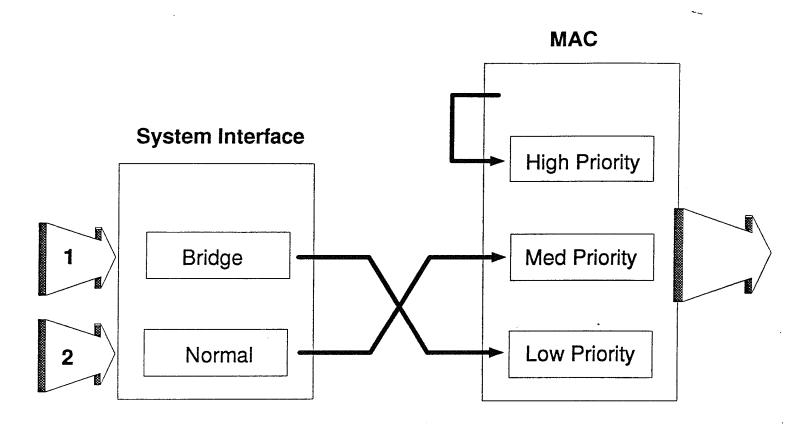
Initialize the adapter OR

Issue Configure Bridge Channel with Access Priority of x'FF'.

Access Priority must be between 0 and 4.

All frames queued for the Bridge Channel will be forced to the priority set by the Access Priority parameter.

This SRB does not affect the Normal Transmit Channel.



System Interface Channel 1 is used for bridge forwarding traffic.

System Interface Channel 2 is used for normal LLC trafic.

If Configure Bridge Channel has not been issued, then System Interface Transmit Channel 2 is piped to the Low Priority MAC Channel.

Set Bridge Parameters SRB



Activates bridge address match functions.

Parameters:

Source Ring Number, Target Ring Number and Bridge Number

Multi-port Bridge Enable

Limited Broadcast Copy

Enable or disable the copying of Single Route Broadcast frames.

Inhibit Bridge Copy

Allows bridge copy to be suspended for short periods of time.

Restrictions:

May only be issed after Configure Bridge Channel and Open Adapter SRBs.

Modify Bridge Parameters SRB

Allows state of Limited Broadcast Copy to be changed.

Start/Stop Bridge Copy functions.

Parameters:

Limited Broadcast Copy

Enable or disable the copying of Single Route Broadcast frames.

Inhibit Bridge Copy

Allows bridge copy to be suspended for short periods of time.

Restrictions:

May only be issed after Set Bridge Parameters SRB.



Set Target Segment SRB 3



Set a target segment for Multi-port Bridge address match logic.

Parameters:

Target Ring Number

All Routes Explorer

If non-zero, RI Broadcast frames with this target will not be copied.

Spanning Tree Explorer

If non-zero, RI Limited-Broadcast frames with this target will not be copied.

Restrictions:

May only be issued if Multi-port Bridge is enabled.

Use Reset Target Segment SRB to remove a target segment.

Adapter Counter SRBs



Read Adapter Log SRB

Returns ten Token Ring related counters, including: Burst Errors, Lost Frames, Congestion, and Token Errors

May be issued anytime the adapter is Open.

Should be issued when Ring Status ARB indicates Counter Overflow.

Counters are all reset after this SRB is issued.

All counters are one byte long.

Read Source Routing Bridge Counters SRB

Returns three Source Routing related counters, including:

Number of SR frames repeated by this adapter.

Number of valid SR frames missed by this adapter.

Number of invalid SR frames discarded by this adapter.

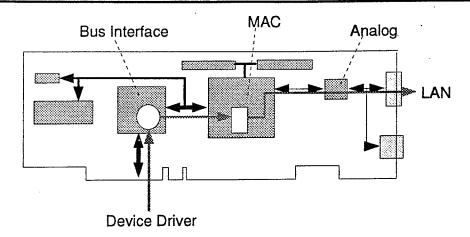
May be issued anytime the adapter is Open, but intended for bridge mode.

Should be issued when Ring Status ARB indicates SR Counter Overflow.

Counters are all reset after this SRB is issued.

All counters are two bytes long.

Transmitting MAC Frames: TRBs



Microcode checks validity of frame:

Checks for valid Access Priority

Allows only MAC frames

Checks for valid Source Address

Checks for valid RI field (if present)

Checks MAC frame syntax

Rejects Adapter Class MAC frames

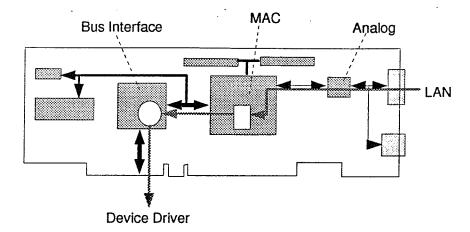
If frame is not transmitted, a x'23' Return Code will be posted.

If frame is not copied, a x'22' Return Code will be posted.

TRBs cannot be longer than the length reserved at Open time.

Adapter Request Block [

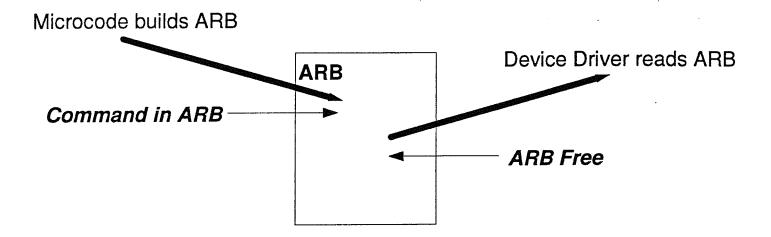




Provides a way for the microcode to deliver MAC frames and Ring Status to the system.

Ring Status ARBs do not require responses to the adapter.

Receive Frame ARBs require the Adapter Status Block (ASB) to be used to convey status to the adapter.



The ARB will contain the current Ring Status.

No action is required by the Device Driver.

Ring Status Codes



Signal Loss

No signal is detected on the network.

Hard Error

Beacon frames are being transmitted or received.

Soft Error

This adapter has transmitted a Soft Error MAC frame.

Transmit Beacon

This adapter is transmitting Beacon MAC frames.

Lobe Wire Fault

An open or short has been detected on the lobe.

Auto Removal Error

After a ring beaconing condition, this adapter

discovered that it was the cause of the beacon.

Remove Received

A Remove Station MAC frame was received.

Counter Overflow

An Error Log counter has incremented to 255.

Issue a Read Adapter Log SRB.

Single Station

There are no other stations on the ring.

The adapter may be at the wrong speed.

Ring Recovery

Monitor Contention is in progress.

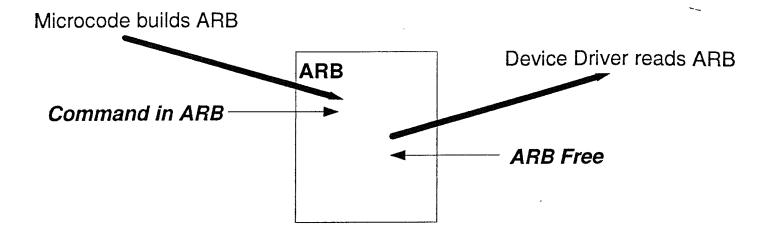
Bridge Counter Overflow A Bridge Counter has incremented to x'8000'.

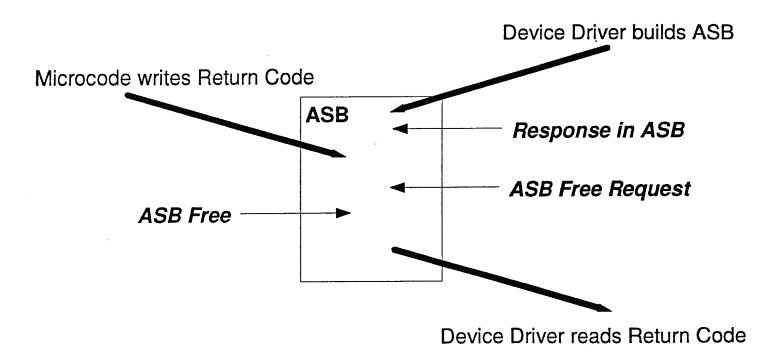
Issue a Read Bridge Counter SRB.

The adapter will be closed for Lobe Wire Fault, Auto Removal Error and Remove Received conditions.

Receive Frame ARB





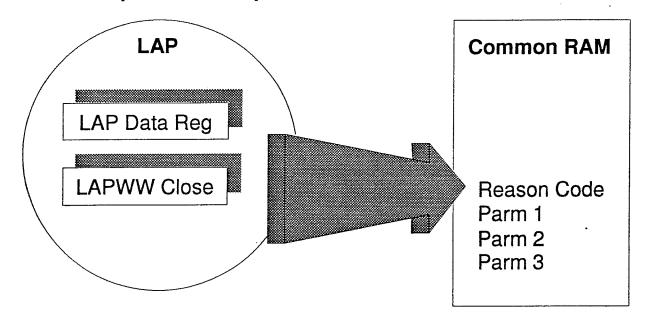


Note: If an error'is detected by the microcode, the ASB Return Code will be updated and an ASB Free Interrupt will be posted regardless of the state of the ASB Free Request.

Adapter Check

When microcode detects a catastrophic error, an Adapter Check will result.

LAPWWC points to Adapter Check data.



Reason Code and following six bytes of Parameters should be recorded.

Adapter Checks should never occur on a good adapter.

If the adapter was open, it will be closed for any adapter check.

Reasons for Adapter Check:

On-Card microprocessor executes an illegal instruction.

ICD Bus Parity Érror.

Parity Error in PH on Transmit, Receive, or AMF Bus.

PH DMA Overrun or Underrun.

LANStreamer Microcode Adapter Identification PROM



Contains the Burned In Address and its complement.

Contains configuration data used by the microcode.

The PROM is 4 bits wide.

Table 1. Adapter Identification PROM																
Offset Addr	0	1	2	3	4	5	6	7	8	9	Α	В	С	D	Е	F
FF00			-е		-w											
FF10	-1	-r	-r	-r	-r	-r	-r	-г								
FF20	-m	m	-m													
FF30	-i															
FF40																
FF50																
FF60																
FF70																
FF80	-a	-α	-α	-α	-α											
FF90	-α	-4	-D	-4	-1	-5	-2	-5	-3							
FFA0	-3	-6	-3	-3	-5	-8	-3	-4	-3	-5	-3	-1	-3	-8	-2	-0
FFB0	-B															
FFC0	-1	-3	-5	-7	-9	-B	-D	-F	-E	-C	-8	-A	-6	-4	-0	-2
FFD0	-B	-D	-D	-9	-F	-C	-A	-F	-E	-C	-F					
FFE0																
FFF0	-D															7-